

HEAVY-DUTY INDUSTRIAL-DUTY BARRIER GATE OPERATOR WITH 1/2 HP COMMERCIAL MOTOR

Reliable gear-driven barrier gate operator for heavy-duty industrial applications.

This barrier gate is designed for Wishbone-Type Arms with lengths up to 24 ft. Powdercoated weather-resistant steel enclosure and a 1/2 HP commercial motor to ensure strong, dependable performance.

For more information visit www.devancocanada.com



# **BG790**

#### STANDARD FEATURES

# **Control Inputs**

Control inputs allow the connection of a full range of optional external devices like loop detectors, photo eyes, telephone entry systems, access control systems and radio receivers.

#### **Limit Settings**

All driven limit cams are fully adjustable, adding considerable convenience to unit installation and maintenance.

#### 24 Ft. Wishbone Arm

Includes 24 ft. wishbone arm with black and white stripes and two counter weights

## **OPTIONAL ACCESSORIES**

## **Dual Gate Capability**

Supports the operation of 2 separate gate operators in unison at a single entrance, assuring consistent, simultaneous open/close cycle for both operators and is bi-part capable.

#### **Timer To Close**

This optional programmable module can be set from 1 to 1,024 seconds. The unit will automatically close when your programmed time has expired.

#### **Plug-in Style Loop Detectors**

The operator incorporates a 2-harness support system that can accept up to 2 plug-in loop detectors for exit or holdopen functions.

## **Long-Distance Wiring Module**

This module allows you to mount accessories or controls beyond 100 ft. from the operator.

#### Flex Red Light Strip

10 ft. long.

### **Thermostatically Controlled Heater**

For use in extreme cold environments.

### **OPTIONAL ACCESSORIES**

## **Single-Button Radio Modification**

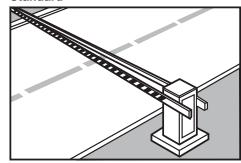
Allows you to use a radio control to both open and close the barrier arm.

### **Reverse Cabinet Modification**

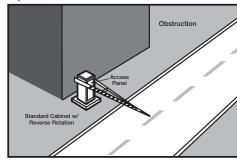
In the event of an obstruction close by the barrier gate the cabinet can be reversed to allow access to cabinet door.

## **CONFIGURATION OPTION**

#### Standard



#### **Optional Reverse Cabinet**



To comply with UL325, installation of secondary entrapment protection devices is required with this operator. Ask your installer which safety device is correct for your application.

## **SPECIFICATIONS**

### **Operator Speed**

Opening time: 11 seconds

#### **Power**

115/208/230 VAC, Single Phase - 60Hz

208/230/460/575 VAC, Three Phase - 60Hz

### **Accessory Power**

One - 24VAC One - 115 VAC (available only with the 115 V model)


# **Operator Weight**

350 lbs.

#### **UL Listed**

UL325 & UL991 Listed-Class I, II, III and IV

#### **Dimensions**



#### Construction

Gear Reduction:

60:1 Wormgear Reducer in Oil Bath

1/2 Continuous-Duty Metal Frame:

11-Gauge Pre-Galvanized Steel

RECOMMENDED CAPACITIES			
HP	MAX. GATE LENGTH (ft.)	MAX. GATE WEIGHT (lbs.)	CYCLES
1/2	24'	50	25

**2 YEAR WARRANTY** 

# Lift Master

For more information: www.devancocanada.com or call toll free at 855-931-3334













